#### **Syracuse Thunderbirds Aero Radio Society**

# Planc Propuash

March 2017 Charter 473

#### The Next General Meeting will be April 12th, at 7:00 at Walt's Hobby Town.

#### 2017 Officers

Ken Kadish, President
Paul Volcko, Vice President
Herb Moore, Treasurer
Jeff Wolsley, Secretary
Peter Seiffert, Safety Officer

<u>Directors:</u>
Peter Seiffert, 2007-08
Herb Moore, 2014
Phil Morgan \*2011-2013

Volunteer Staff:
Jeff Wolsley, Propwash Editor
Michael Graham, SYG Administrator/Club Historian
Paul Volcko, Webmaster
Herb Moore, Field Committee (temporary)
Mike O'Neill, Facebook Admin

The next STARS meeting will be at <u>Walt's Hobby Town</u>, April 12th, at 7:00. As a reminder, the meeting is always the second Wednesday of the month. The STARS monthly meeting will meet at Walt's until spring 2017.

#### Spring Is Here!

The snow at the field is gone, and the water has receded; just in time for April activities at the field!

As many of you may know, Peter Seiffert has decided to retire from his position as Associate Vice-President of the AMA in order to have more time to spend with his grandchildren and travel. Peter has done an outstanding job both for the AMA and STARS over the past 17 years, and his representation at AMA will be missed. Congratulations Peter!!

The Snow Fly on March 5, 2017 was a success, with a good turnout and very tolerable weather. Pizza, donuts and coffee were enjoyed by all, and no serious mishaps were observed or reported; that's my story and I'm sticking to it.

Heli and Multi Rotor Night starts Tuesday, April 18, 2017 followed closely by the Fixed Wing Pre-Flight workshop at 7:00 p.m. on April 20, 2017, AT THE FIELD.

The Field Committee has indicated that we will need to hold a spring work party this year. Cleanup will be on April 22, 2017 at 9:00 a.m. Please bring a rake and your good attitudes; usually about an hour is all that's necessary,

and of course, flying to follow. Hopefully, our new mower will be available for viewing, and perhaps rides, for a nominal fee.

Regular Fixed Wing Flight School begins May 4, 2017.

Big Bird Giant Scale starts May 17, 2017

Helijam has been scheduled for June 24, 2017.

Field improvements will begin as the weather permits.

I would like to float the idea of adding a guest columnist to our Propwash publication. If there are any aspiring literary types interesting in gassing on to a truly captive audience, please see me.

The next STARS meeting will be May 10, 2017, at the field, and I hope to see you all there.

Fly onward....

Ken

#### Secretary's Report: Jeff Wolsley

**The March** STARS regular meeting was called to order at 7:04. by Vice President Paul Volcko. There were 11 Open Members, 4 Associate, 0 guest, and 0 youth member in attendence.

#### **Secretary's Report**:

The Secretary Report from the February meeting was approved as published. Motion by Peter Seiffert and 2<sup>nd</sup> by Mike Graham. Carried.

#### Treasurer's Report: Herb Moore

The mower deal is done. The club has begun making monthly payments. There are still two open members who have not paid their dues yet. They will receive notification to correct their oversight or clarify their intentions. Motion by Lloyd Darrohn and  $2^{nd}$  by Peter Seiffert. Carried.

#### **Committee Reports**:

#### Field Committee: David Jewell

April 22, 0900 a field clean up party will be held, weather permitting. The sheds need to be painted and some of the siding needs to be repaired. The shed is being cleaned out for the new mower. Ted Anderson will be in charge of the field. Storage security was brought up. A shipping container was suggested.

The port-a-potty will be at the field starting 04/03.

#### AMA: Peter Seiffert

The AMA has taken over the WRAM show and made it AMA EXPO East.

Rich Hanson has been nominated as the new AMA President. The AMA is concerned with keeping up with emerging technology.

#### Safety Report: Peter Seiffert

Peter noted that he didnøt see many performing range checks at the Snow Fly. Peter also observed flyers not using the gates in the fence to access the pit area. Please get back into the habit of doing the range check before flying. Please use the gate for access into the pit area.

#### AMA: Peter Seiffert

The 02/28 MoST demo featured drones, fixed wing, and heli's. Peter thanked Gary Natali, Ed Williams, and Phil Artese for their help. 60 people attended.

Peter commented on the EXPO Northeast. It was well done and better than the 2016 show.

Dave Matthewson is retiring from the AMA. He is coming back to the area.

#### Flight School: Bob Rowe

Fixed Wing- Preflight workshop April 20, STARS field at 7:00. Regular fixed wing nights are every Thursday 5:30 to sunset

Heli Night- Opening night Tuesday April 18, STARS field, 5:00 -till dark and every Tuesday thereafter.

#### STARS Web Site: Paul Volcko

If you havenot looked, check out the new cameras! Great view even at night. The weather data comes from the roof mounted weather station.

Please view the field cam at:

http://www.amadistrictiistars.org/

http://www.amadistrictiistars.org/scam.html

This is an infrared cam so you can see some activity at night.

#### **Old Business:**

#### **Future Planning:**

**Driveway**- The culvert across the driveway at the parking area needs to be repaired/replaced. A hole has started to develop.

**Next field improvement-** Some of the dirt pile has been removed from the parking area. Finish up shortly.

**Clubhouse Drainage**- The clubhouse has managed to stay dry inside. Monitor status.

Mower Purchase- Done.

**Revenue Streams for 2017-** An interesting statistic was discussed regarding the amount of revenue food sales generates. Sell more food!

#### Big Bird Giant Scale:

First night- May 17. Then the first and third Wednesday each month thereafter.

#### Control Line:

Mike OgNeil ó Please dongt park on the control line circle.

#### Facebook:

The STARS now have a Facebook page. There are 99 members at this time. Mike O'Neil has been named the new administrator.

#### **New Business**:

#### Monthly Meeting Venue:

The location for the STARS monthly meeting will remain at Walt's.

#### **STARS Snow Fly:**

Good turn out at the event. There were a couple of planes re-kitted. Thanks to Paul Volcko.

#### Club Jacket Order:

Phil Morgan is taking orders for club jackets. It is been a few years now since these were offered. Please contact Phil if you are interested. The order form is in the Propwash.

#### New Members:

Brian Clayton- Associate Phillip Montgomery- Associate Jeffrey La Porte- Associate Jake Knapp/Nathan Knapp- Youth

Motion to accept and carried by the membership in attendance.

#### Adjournment:

The March regular monthly meeting of the STARS was adjourned at 7:45pm.

#### Secretary, Jeff Wolsley

Calendar of Events for March-June (and beyond) Events: Editor's Note- Also watch your e-mail for sudden changes to events like cancellations or re-scheduling due to weather.

March 25- OMAC Swap Meet
April 1- FLAPS SWAP Meet and Auction
April 18- STARS Heli flight school starts.
April 20- Fixed Wing Pre-flight Workshop
STARS field 7:00

May 4- 5:30 STARS Fixed wing flight school starts May 17- Big Bird Giant Scale first night June 3-4 Canandaigua Sky Chiefs Pattern June 24 STARS Heli Jam

**April 22- STARS Spring Field Clean Up** 

The indoor flying schedule is coming to a close for spring 2017.

<u>Camillus Indoor Aviators (CIA)</u> Indoor flying at First Baptist Church located at 1960 State Route 5 in Elbridge Tuesday and Friday 6:00 to 9:00 and the first Saturday of each month 4:00 to 9:00 (2.4GHz only)

<u>CNY Indoor Flying Society</u> Please visit the web page for details before attending. Sacred Heart Catholic Church on Route 11, Just South of Cicero, NY. Tuesdays and Thursdays 12:30-4:00. Saturdays 6:00-9:00.

<u>Walt's Hobby Town</u>- Indoor flying will be available at Walt

description or Monday, Tuesday- Thursday 9:00 to 6:30, Friday 8:00 to 4:30. Flying ends 1/2 hour before closing time. Please contact Walt

Hobby Town for further details and landing fees.

<u>MexAir R/C</u> Indoor flying starting October 14 thru April, Friday night from 6pm-9pm at the Mexico Elementary School located in Mexico, NY. There is a \$5 charge for any adults who wish to fly. Anyone ages 19 or below fly for free!!

#### **STARS Flight Schools-**

Flight Schools are starting soon.

Fixed wing pre-flight check out April 20<sup>th</sup> at the STARS field starting at 7:00.


Fixed wing flight school starts May 4<sup>th</sup> at 5:30 at the STARS field. Heli night starts April 18<sup>th</sup> at 5:00.

**Big Bird**- The big bird flyers formal sessions are over for 2016. See you in the spring!

Please visit the <u>AMA District II</u> website or the Event Section in the back of Model Aviation for additional information on these and other events.











# S.T.A.R.S.

# Flight Training Program



2017



## When?

Every Thursday evening from 5:30 PM to Sunset May 04, 2017 through September 07, 2017

## Where?

At the S.T.A.R.S. field in Phoenix, New York 649 County Route 12, Pennellville, NY 13132 N43.23696, W76.24550

### Who?

Anyone wanting to learn to fly powered R/C model airplanes!! You do not have to be a Club member and all lessons are free. Each student must furnish his/her own plane and radio equipment and also must hold a current membership in the Academy of Model Aeronautics aircraft association in order to fly.

# **PreFlight Workshop**

Held at STARS Flying Field in Phoenix, NY Thursday April 20, 2017 at 7 PM

## Interested?

Contact:

**SENIOR FLIGHT INSTRUCTOR: Bob Rowe (474-8428)** 

# Syracuse Thunderbirds Aero Radio Society

Phoenix, NY

Charter 473







# S.T.A.R.S. 2017 Helicopter & Multirotor Night

All skill levels welcome, but must be an AMA member to fly and provide your own outdoor capable Heli or Multirotor. Build help and flight instruction available.

Tuesday evenings - April 18 to October 10 5PM until Dusk


Come out and join us for fun, food and good flying



# **Jacket Order Form**







The STARS Club jacket is a blue, three season, satin finished, quilt lined jacket with the Club logo on the back and your name embroidered on the front over the left breast.

The prices: \$78.00 for S, M, L, XL; \$82.00 for 2XL; \$85.00 for 3XL

Name:

Address:

Phone:

Name desired on jacket:

Send form to: Phil Morgan

9172 Beach Road Brewerton, NY 13029

Checks payable to: Phil Morgan (Not the STARS)

Please note that the dealer requires a minimum order of six jackets. I will send your order in when I have six or more.

27jan17

FLAPS presents:

Fifteenth Annual

# A Swap Most & Avetton

Saturday, April 1, 2017

This Year's Location:

NEW LARGER SITE!

Only 6 Miles from Exit 41

# Senca Falls Rec Center

35 Water St, Seneca Falls, NY 13148

Swap Meet -9:30

Auction - 11:30

Doors open 9:00 am \$5.00 Admission (ladies & children free) No Auction Fees Tables provided no charge Food and Refreshments available Lots of great RC deals & door prizes Tickets for RC prizes & 50/50 Raffles for HDTV & \$\$ CASH \$\$







#### Directions:

From the Thruway Exit 41 (Waterloo):

Turn right on Route 414 and south to Route 5&20, turn left into Seneca Falls, right on S, Walnut St.

New Location for this year's event: 35 Water St, Seneca Falls, NY 13148 42.9097° N, 76.8018° W

8 miles south of Premium Outlet Mall 6 miles from Exit 41

#### NEW SITE!

Easy Access! - Plenty of Floor Space & Parking!

Bigger Venue - By the Canal

#### From the South:

Take Route 5&20 to Seneca Falls Just east to the Women's Rights Museum is S Walnut St., turn south toward the canal to the SF Rec Center

Finger Lakes Premier Swap Meet!

Sponsored by the Finger Lakes Air Pirates Inc.

AMA Gold Leader Club #101

Visit us at: www.flapsrc.com

Join Us for a Good Time!



#### **IMAA Big Bird Safety Checklist**

#### **Balance**

Is the longitudinal center of gravity (for and aft) within the range shown on the plans?

Is the model balanced laterally (side to side)?

#### Alignment

Are all the flying surfaces at the proper angle relative to each other?

Are there any twists in the wing?

Do the wings and removable tailplane seat properly on the fuselage every time?

Is the engine set at the proper thrust angle as shown on the plans?

#### **Control Surfaces**

Are all control surfaces securely attached? (i.e., hinges glued, pinned). Pull on each one to test.

Are the control horns secured to the model?

#### **Control Linkages**

Have all the linkages been checked to be sure they are secure?

Are the clevises closed? (Keepers or fuel tubing should be fitted to ensure they stay closed)

#### **Engine / Motor Mount Security and Operation**

Are all engine mount screws tight, including mount to bulkhead if applicable?

Are the propeller bolts and/or spinner tight? If a single nut, is there a safety nut as well?

Does the throttle work without binding?

Does the throttle trim tab shut down the engine?

Has the propeller been balanced and checked for damage?

Are the propeller tips painted a contrasting color? (while not essential it makes the propeller much easier to see)

Has the engine been thoroughly test run? (engine idle and throttle up properly)

Is the fuel tank installed correctly? (i.e., carburetor at the same height as fuel tank, fuel tank clunk in proper position and moving freely, fuel lines in good condition and connected to the engine correctly)

#### Radio Equipment

Are the receiver and the battery securely mounted and padded with foam to protect from vibration and shock?

Are all the electrical connectors secure?

Is the receiver antenna fully extended and in good condition?

Are the batteries charged and in good condition (check under load with a volt meter if unsure)?

Are all servo securely fastened to the rails or trays?

Are servo arms firmly attached with screw in place?

Are all push rods firmly securely in servo arms (again keepers or fuel tubing should be fitted)?

Are the control throws in the correct direction with proper amount o0f deflection (as per plan)?

Rudder & tail wheel: Left stick should move the rear of the rudder and tail wheel to the left.

Nose wheel: Left stick should move the front of the nose wheel to the left

Aileron: left stick should move left aileron up and right down.

Elevator: Pulling back on the stick should move the back of the elevator up.

Canard: Pulling back on the stick (elevator) should make the front of the canard move up

Throttle: With trim set fully forward, pushing the stick forward should open throttle fully. With trim set fully backward, pulling the stick back should fully close the throttle.

Has a full range check been performed? (see below)

#### **Undercarriage (where fitted)**

Is the undercarriage firmly attached to airframe and the wheels securely retained?

Does aircraft taxi in a straight line?

#### General

Is the covering tight with no visible signs of damage?

Are the retaining bolts in place and secure?

Are any hatches, cowls and canopies secure?

Are all components structurally sound?

Is your name and contact details marked on the model somewhere easily visible? (in case it so lost)

#### Range Checking the radio

Verify frequency is available and mark it as yours if necessary.

Turn on transmitter check the correct model is selected (if applicable) and then turn on the receiver.

Important: make sure the transmitter aerial is down fully.

Ask someone to help and walk away from the model until signs if loss of control is apparent. If electric powered ensure that the range is not worse with the motor running.

#### **Before EVERY flight:**

Check the receiver battery pack to ensure enough charge for the flight intended.

Check for damage and the control throw direction of all surfaces.



## Store Hours:

Monday/Friday: 9:00am-9:00pm -- Tuesday/Wednesday/Thursday: 9:00am-6:00pm -- Saturday: 10:00am-5:00pm -- Sunday: 11:00am-5:00pm

Phone Number: (315) 453-2291

waltshobby.com



Open 10-7 Tuesday thru Sunday. 315-532-6826

www.mexairrc.com www.facebook.com/mexairrc

Winner of AMA 2015 Hobby Shop Award for signing up new AMA members.

#### FOR SALE:

#### From Herb Ziegler over at the ARCS

Hi,

I got this message from one of our long time club members. Emil Cost is an excellent modeler and I'm sure his stuff is top notch.

Please pass this info on to your club members by whatever means you think would be best. Contact Emil directly if interested at the email address shown below.

Thanks!

Herb Ziegler- ARCS president

Herb,

I want to reduce the number of vintage models I have.

Can you put a notice of this in your next newsletter? Also, can you forward this information to the presidents of our local RC clubs?

Interested parties can receive the details of what is available by emailing me : <a href="mailto:emiljcost@me.com">emiljcost@me.com</a>

Thank you and know that I plan to take the Cavalier to our field and continue the ground testing when flying weather returns. If you want to know when I will do,

this let me know and I will tell you in advance when.

Best regards,

Emil

Please visit the Southern Tier RC Swap Shop. Dan Luchaco has included me in his mailing list. This is the current edition. All contact information is included with the ads.

If you want to list modeling items for sale, R/C services offered, or a really neat R/C web site, this would be a good spot. Free for members. Send your advertisement by e-mail to <a href="www.jwolsley@verizon.net">jwolsley@verizon.net</a>. Please put STARS ADVERTISEMENT in the subject line.

#### Links-

New website to check out- <a href="http://www.flyboyzblog.com/">http://www.flyboyzblog.com/</a>

This site has articles pertaining to both full scale and model aircraft. Check it out.

Howard Blair found an interesting video from YouTube on micro flight http://www.youtube.com/watch?v=fuoFA2fKjEo&feature=fvst

Tom Catalino pointed out this site recently. An excellent site for Lipo battery infohttp://sites.google.com/site/tjinguytech/charging-how-tos/balance-connectors

Peter Seiffert sent along the following web site- www.servodatabase.com/servos/all

Mike Graham has a torque conversion chart-



#### **Arming Switch Information-**

AMP- Arming The Big Boys, by Greg Covey November 2007 <a href="http://www.rcuniverse.com/magazine/article\_display.cfm?article\_id=950">http://www.rcuniverse.com/magazine/article\_display.cfm?article\_id=950</a>

RunRyder- How To Make A Spark Arrestor for an ESC by Lucien Miller <a href="http://www.helifreak.com/archive/index.php/t-289393.html">http://www.helifreak.com/archive/index.php/t-289393.html</a> look down to the post from gbidwell from 4-24-2011 0601am. That the exact article that I have from RunRyder.

Note- Many of the newer ESCs have a built in spark arrestor. If you still see and hear the spark, this is a good idea to save the plugs.

#### The Link for the AMA is:

http://www.modelaircraft.org/

#### The link for the AMA DII Calendar is:

http://www.amadistrictii.org

#### The link for the club vahoo users group is:

http://groups.yahoo.com/grjwoup/stars\_club\_members/ (Dongt forget to sign in)

#### The link for the STARS club home page at DII is


http://www.amadistrictiistars.org/

#### The link for the STARS club web cam is:

http://www.amadistrictiistars.org/scam.html

The Propwash News Letter is also available at YAHOO GROUPS. The current news letter and previous years/months are viewable and printable from there.

Please contact Mike Graham <u>tanjmg82@aol.com</u> to join the STARS Yahoo group. Send Mike an email asking to join from your preferred email account. Mike will then reply with an invite to join the group. The invitation contains the links and instructions necessary to join.



STARS Field Satellite photo



#### Get ready to get schooled.

AMA Flight School is a free educational resource for anyone interested in unmanned aircraft systems (UAS) operation and model flying.

Designed to answer the question, "How do I...", AMA Flight School provides information about topics such as:

- · Battery and operational cafety
- · Building your own multirotor aircraft
- . Traveling with your alroraft and batteries
- · Participating in the Search and Recove challenge with UAS4STEM

Learn more at (www.uas4stem.org).

There's a great pilot in you. Go find it!

www.amaflightschool.org



#### Welcome to the club.

The Academy of Model Aeronautics (AMA) is the largest model aviation organization in the world. At 175,000 members strong, we're standing behind you to give you the support and guideance you need to be successful and, most importantly, have a great time.

> AMA members enjoy a suite of great benefits tailored to model pilota auch aa:

- Liability Insurance
- · Subscription to Model Aviation magazine
- Competition privileges
- Education and youth scholarships
- 🖊 Flying site assistance

www.ModelAircraft.org.

## THE MOST FUN YOU CAN HAVE (WITHOUT A LICENSE).

#### Flying is Just for fun.

Currently, no individual or government agency may operate an unmanned aircraft system (UAS), commonly called a drone, in a commercial or public capacity without a Certificate of Authorization from the FAA.

Common examles of prohibited use include, but are not limited to:

- · Real estate & wedding photography
- · Inspection or surveying services
- · Film or television production
- · Search and resous operations

#### Interested in commercial or public use flying?

There are options available to you through the Federal Aviation Administration (FAA).



www.KnowBeforeYouFly.org.





Flying guidance provided by the Academy of Model Aeronautics, the world's largest model aviation organization.

**SEKNOWFLY** Here's what you need to know.

Learn more at www.amaflightschool.org



#### Obey local ordinances.

Some municipalities prohibit the operation of unmanned aircraft systems (UAS) in public spaces such as parks and school grounds.

Even if nothing is posted, it's good to check with local authorities before you fly in public spaces.



# limits

#### Fly within guidelines.

These include rules set forth by federal law and guidelines recommended by the Academy of Model Aeronautics (AMA).



Do not fly above 400 feet.



Do not fly anything heavier than 55 lbs.



Do not fly beyond your line of alght.



Do not fly in high winds or reduced viaibility.



Do not fly under the Influence.



Do not fly within 25 feet of bystanders.



#### surroundings

#### Know the conditions.

Don't fly your UAS or model aircraft near bystanders or during emergency situations such as a wildfire, medical evacuation or search-and-rescue operation unless authorized by the proper authorities.

Watch for and avoid potential hazards in your environment such as:

- · Manned alroraft
- Unproteoted people
- · Moving vehicles
- · Roadways
- · Private property
- Infrastructure
- · Deteriorating weather





The Federal Aviation Administration (FAA) expects all unmanned aircraft systems (UAS) operators to:

- See and avoid manned aircraft
- Be aware of Temporary Flight Restrictions (TFRs) that affect the operation of UAS or remote controlled alreraft.
- Never fly within 5 miles of an airport without contacting airport authorities.







#### 1. General:

- A. License: All pilots, students, and flying guests must have a current membership in a nationally recognized model aircraft association in order to fly. Those pilots participating in the Park Pilot Membership Program must fly models that weigh two pounds or less and be incapable of reaching speeds greater than 60 mph. They must be electric or rubber powered, or of any similar quiet means of propulsion.
- B. Spectators: Only those people essential to flight operations will be permitted in the pit area; all others will remain on the spectator side of the fence. Impound: All pilots, students, and flying guests must place their transmitter(s) in the impound area immediately upon arriving at the field.
- C. Vehicles: Vehicles will not be permitted on the flying field.
- D. Crash Debris: Pilots must retrieve all pieces of their aircraft after a crash. Particularly, attention must be made to obtaining all pieces of aircraft that land in the neighboring fields under cultivation.
- E. Trash: All members will take home their own trash.
- F. Alcoholic Beverages: Members will not consume alcoholic beverages prior to, nor during, participation in any *modeling* operations.
- G. Smoking: Smoking will not be permitted in the pit area or on the flight line.
- H. Mowing: Flying on the field will not be permitted if the field is being mowed or maintenanced.

#### 2. Transmitters:

- A. Frequency Control (For non 2.4 GHz transmitters only): All members, students, and guests must make use of the field frequency control system. Each pilot will obtain the correct frequency flag (or pin) from the impound board and attach it to his/her transmitter before attempting to fly.
- B. Range Checks: Each pilot will conduct a successful radio equipment ground range check before flying a new or repaired aircraft and prior to each flying session.

#### 3. Engines:

- All internal combustion engines run at the field will have a silencer (except for small displacements of .09 cubic inches or less).
- B. When running an engine in the pits, keep neighboring personnel behind the prop arc.

#### 4. Flying:

- A. Boundaries: Flying over the pit area or the spectator side of the fence is prohibited, unless beyond the control of the pilot(s).
- B. Taxing: Taxing is prohibited in the pit area!
- C. Flying:
  - (1). Pilots will initiate their first turn after takeoff away from the pit and spectator areas.
  - (2). Engines will not be started before 9 AM Monday through Saturday and 11 AM on Sunday (electrics may start at 10 AM), unless approved by the Event Director.
  - (3). No more than three aircraft will be permitted in the air at one time.
  - (4). All flying will be conducted from the designated flight boxes.
  - (5). Hand launching of aircraft is prohibited from the pits.
  - (6). Flight operations will cease during electrical storms.

#### 5. Guests:

A. All guests must have a current membership in a nationally recognized model aircraft association in order to fly.

- B. Guests may fly at the field only with the approval of a member in good standing and only as long as a sponsoring member remains at the field. Guests will not fly unattended.
- C. A local guest will be allowed to fly at the field on three (3) separate occasions and then will be asked to join the Club.
- D. An out-of-town guest may make arrangements with the Club to fly at the field while visiting the area. The Club Officers and the Safety Officer will handle each out-of-town visitor on a caseby-case basis.
- E. All guests are required to extend every courtesy to current members sharing the same flying frequency. But when there is a conflict over who shall fly, the Club member will have the first option to fly. Both the guest and the members should use common sense while sharing the flight line or using the same radio frequencies.

# 6. RC Aircraft Utilizing "First Person View" Systems (AMA Document 550):

#### A GENERAL

- (1). FPV flying of radio control model aircraft by AMA members is allowed only for noncommercial purposes as a hobby/recreational and/or competition activity.
- (2). All FPV flights must be conducted in accordance with AMA's current National Model Aircraft Safety Code and any additional rules specific to the flying site/location.

#### B. OPERATIONS - REQUIREMENTS - LIMITATIONS:

- (1). AMA FPV novice pilots must use a buddy-box system with an FPV spotter while learning to fly FPV.
- (2). All FPV flights require an AMA FPV pilot to have an AMA FPV spotter next to him/ her maintaining VLOS with the FPV aircraft throughout its flight.
- (3). The FPV pilot must brief the FPV spotter on the FPV spotter's duties, communications and hand-over control procedures before FPV flight.
- (4). The AMA FPV spotter must communicate with the FPV pilot to ensure the FPV aircraft remains within VLOS, warning the FPV pilot of approaching aircraft, and when avoidance techniques are necessary.
- (5). The FPV spotter may at any time during an FPV flight acquire the transmitter from the FPV pilot and assume VLOS control of the aircraft.
- (6). If the FPV pilot experiences a problem due to a loss of video link, orientation, or is unable to safely fly, he/she must abandon FPV mode and fly VLOS or pass the RC transmitter to the FPV spotter to assume VLOS control of the aircraft.
- (7). Before initial FPV flight and after any flight system changes or repairs, FPV model aircraft must be test flown by conventional VLOS to determine that flight systems are working properly.
- (8). FPV model aircraft must use frequencies approved by the FCC for both the RC system and the wireless video system. Pilots must meet applicable FCC licensing requirements if they choose to operate the RC flight control system or the wireless video system on Amateur Band frequencies.

#### C. RANGE - ALTITUDE - WEIGHT - SPEED:

- (1). One of the requirements in Federal Law (Public Law 112-95 Sec 336 (c) (2) February
  - 14, 2012) for model aircraft to be excluded from FAA regulations is that model aircraft be flown within VLOS of the operator.
- (2). Model aircraft flown using FPV must remain at or below 400 feet AGL when within 3
  - miles of an airport as specified in the AMA Safety Code.
- (3). Model aircraft flown FPV are limited to a weight (including fuel, batteries, and onboard FPV equipment) of 15 lbs. and a speed of 70 mph.

20Jan15 STARS Club Rules- End

# STARS Field Protocol

Dedicated to responsible RC fun with safety by choice, not chance.

#### 1. General:

- A. Civil and courteous behavior is required at the field at all times.
- B. Safety is paramount and everyone's business. Use common sense in all matters.
- C. It is strongly recommended that you do not fly alone.
- D. Learn where the First Aid station is located and inform the Field Committee if material has been issued from it.
- E. When opening or closing combination locks, always set the wheels to 0000.
- F. Last member out must close and lock the refrigerators, pavilion, and main gate.
- G. Cell phones are not to be used on the flight line or in the pavilion near the transmitters.

#### 2. Engine Courtesy:

- A. Long term tuning and initial break-in should be conducted away from the pits and spectators (usually at the engine break-in stand).
- B. Do not direct prop wash at other modelers, their aircraft, equipment, or bystanders behind the pit fence. Kindly inform those bystanders near the fence that you intend to start an engine before you do so.

#### 2. Flying Courtesy:

- A. Any person wishing to enter an active flying field or runway to cross same or to retrieve an aircraft, must loudly announce their intention to all fliers on the flight line.
- B. A "landing" aircraft has the right of way over an aircraft "taking-off".
- C. A "dead stick" aircraft has the right of way over all others.
- D. All take-off and landing attempts must be announced to other pilots on the flight line. Take-offs are normally announced by saying "taking off", and landings are announced by saying "landing" or coming in". Dead stick landings are announced clearly to all pilots in the pits and on the flight line by saying "dead stick".
- E. A pilot having difficulty in controlling his/her aircraft must announce to all in the pits and on the flight line that he/she is experiencing radio or mechanical problems. Pilots on the ground preparing to fly will turn off their transmitters and wait for the problem to be resolved before continuing to fly. Fliers in the air will stay clear of the aircraft in distress and will land, if possible, as long as it does not contribute to the crisis. All personnel near the pit area must be alerted to the situation.
- F. If a crash occurs on the field or in the pits, all flying will stop until the accident has been investigated and the debris has been cleared from the field.
- G. Normal flight duration is 10 minutes. Obviously, flight time may be extended if there are no other pilots waiting to fly or waiting for a particular radio channel.
- H. When you have finished flying, please return your transmitter to the impound.

#### 3. Good Earth Policy:

- A. Place recyclables in the appropriate container in the pavilion.
- B. Turn off all pavilion lights when departing the field for the night.
- C. The field does not have a trash removal service. If you carry anything to the field, carry it back out.
- D. If a pilot or guest brings a pet to the field, he/she will be responsible for supervising the animal's conduct while at the field. Please observe all appropriate Field Rules.
- E. If you smoke, please place all cigarette butts in the butt cans in the field.
- F. Do not throw cans or bottles or any other trash in the outhouse pits.
- G. DO NOT DRINK THE WELL WATER. Well water is to be used for washing only.

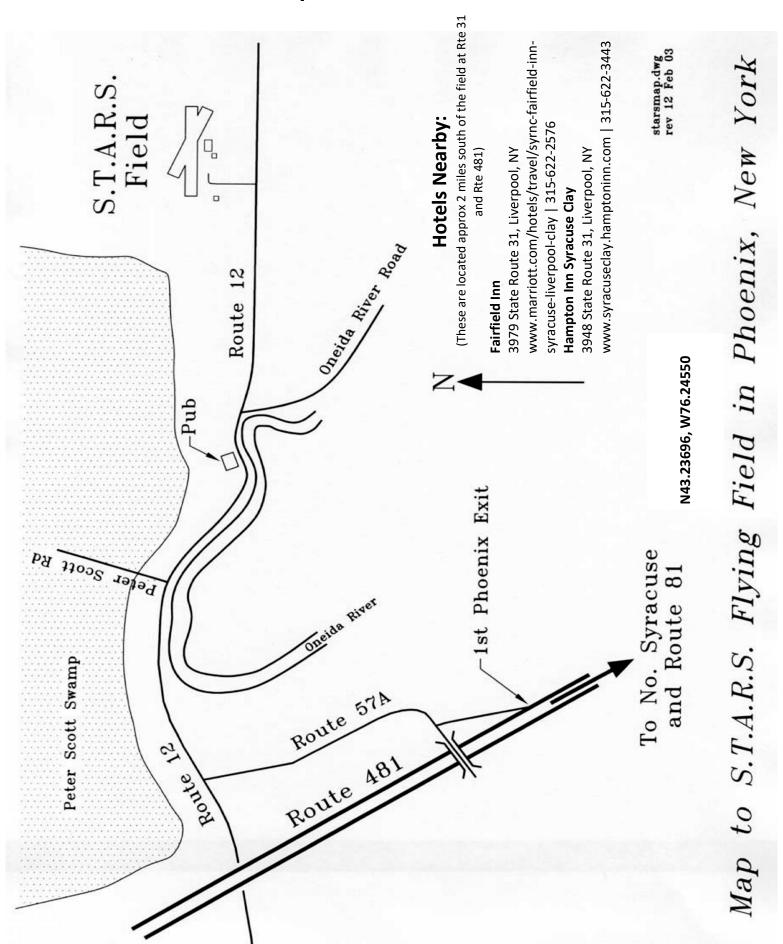
#### 4. Replacement Courtesy:

A. Where an individual's plane or property is damaged by the actions of another individual, it will be the responsibility of the two parties to resolve the situation in an appropriate manner.

#### STARS POLICY REGARDING PHOTOGRAPHY

- STARS is a membership organization organized under the laws of the State of New York.
- The STARS flying field, located in Phoenix, New York, is owned by STARS, and as such, is privately owned property.
- The purpose of this policy is to limit and restrict the reproduction of images, in any form, of the STARS property and the activities which occur thereon.
- While the STARS property is privately owned, members, guests, and the general public are welcome at the field during published field hours of operation. Members, guests and the public must adhere to all rules imposed by STARS regarding entry upon and/or the use of STARS property, including the STARS policy on photography.
- The reproduction of images of the STARS field or the activities thereon, in any form, is a privilege and not a right.
- Except as provided below, the reproduction of images of the STARS field or activities thereon in any form, including, but not limited to film and digital still photography, and video photography in either film or digital form, is strictly forbidden.
- Violation of this policy will result in immediate expulsion of the violator from the STARS premises, and may subject the violator to criminal and/or civil sanctions and penalties.
- Members in good standing of STARS shall be exempt from the above requirements so long as any images or video produced of the STARS premises or the activities thereon are for personal and non-commercial use.
- Guests and the general public may be permitted to photograph or video the STARS
  property and activities thereon, but only for personal and non-commercial use, and
  only with the prior written consent of the Club's executive board.

## Map to the STARS





# Syracuse Thunderbirds Aero **Radio Society**



Online at: http://www.amadistrictiistars.org

Charter 473

# **Membership Application Form**

Date:	J <sup>2</sup>	
Membership:	[] Open (\$220.00 share+dues) [] Associate (\$75.00) [] Park Pilot - Associate (\$75.00)	[] Extra Family member (\$30.00) [] Youth (< AMA age 19 - \$0.00) [] Park Pilot - Youth (< AMA age 19 - \$0.00
Name:		_
Address:		
Phone:		
AMA:	DOB:	
RC Channels Us	ed:	20
STARS Member(	s) Contacted:	
Primary Interests	s (Sport, Scale, Pattern, Fun Fly, etc.):	
Other Club Affilia	ations:	
STARS. PI	마이지 : 그리아 프랑이어 아이지 않아요면서 하는 남아 아이는 얼마라 하고 하는데 아이지 않는데 아이를 보고 하는데 아이를 하는데 하는데 하는데 아이를 하는데 하는데 아이를 하는데 하는데 아이들이 얼마나 되었다.	odel Aeronautics (AMA) in order to join the this application or include a photocopy of the
"I have read ar	nd agree to abide by the STARS Fie	eld Safety Rules." (See rules above)